

ASX RELEASE
9 DECEMBER 2022

## **INVESTOR PRESENTATION AND WEBINAR**

OreCorp Limited (**OreCorp** or the **Company**) (ASX: ORR) is pleased to announce its participation in the ShareCafe Small Cap "Hidden Gems" Webinar, to be held today, Friday 9 December 2022 from 12:30pm AEDT / 9:30am AWST.

Henk Diederichs, CEO & Managing Director will provide an overview of the Company. This webinar can be viewed live via Zoom and will provide viewers the opportunity to hear from, and engage with, a range of ASX-listed leading micro/mid cap companies.

To access further details of the event and to register at no cost, please copy and paste the following link into your internet browser:

https://us02web.zoom.us/webinar/register/WN\_cXwcsPinS9Ov5s\_GY-wBww

A recorded copy of the webinar will be made available following the event.

A copy of the Investor Presentation to be delivered during the webinar is attached.

Authorised for release on behalf of the Company by the CEO & Managing Director.

## For further information please contact

Henk Diederichs CEO & Managing Director +61 9381 9997 Maude Lacasse Investor Relations maude@nwrcommunications.com.au +61 (0) 416 499 856

#### For more information

- in Follow us on <u>LinkedIn</u> 록 Follow us on <u>Twitter</u>
- Visit our investor websites: <a href="www.orecorp.com.au">www.orecorp.com.au</a>
- Subscribe to our <u>mailing list</u> to receive business updates and investor information

#### ABOUT ORECORP LIMITED

OreCorp Limited is a Western Australian based mining exploration company listed on the Australian Securities Exchange (ASX) under the code 'ORR'. The Company is well funded with no debt. OreCorp's key project is the Nyanzaga Gold Project in northwest Tanzania.



NYANZAGA – A SUSTAINABLE GOLD MINE FOR TANZANIA'S FUTURE



## **IMPORTANT NOTICES AND DISCLAIMERS**

#### **Nature of Document**

The purpose of this presentation is to provide general information about OreCorp Limited (Company or OreCorp) which is current as at 9 December 2022 and it includes information extracted from the Company's announcements released to ASX (available at www.asx.com.au) including the announcement dated 22 August 2022 entitled "Definitive Feasibility Study Delivers Robust Case for Development at the Nyanzaga Gold Project". It is information in a summary form and does not purport to be complete.

#### **Cautionary Statement**

The production target for the Project disclosed in this presentation comprises 92% Probable Ore Reserves and 8% Inferred Mineral Resources. There is a low level of geological confidence associated with Inferred Mineral Resources, and there is no certainty that further exploration work will result in the determination of Indicated Mineral Resources or that the production target itself will be realised.

#### No Advice or Offer

This presentation is presented for informational purposes only. It does not constitute an offer, invitation, solicitation or recommendation or advice with respect to the issue, purchase, or sale of any securities or other financial products in OreCorp. It is not intended to be, and is not, a prospectus, product disclosure statement, offering memorandum or private placement memorandum for the purpose of Chapter 6D of the Corporations Act 2001. It is not recommended that any person makes any investment decision in relation to the Company based solely on this presentation. This presentation does not necessarily contain all information which may be material to the making of a decision in relation to the Company. Any investor should make its own independent assessment and determination as to the Company's prospects prior to making any investment decision and should not rely on the information in this presentation for that purpose.

This presentation does not constitute an offer to sell, or the solicitation of an offer to buy, any securities in the United States or to any "US person" (as defined in Regulation S under the US Securities Act of 1933, as amended (**Securities Act**) (**US Person**)). Securities may not be offered or sold in the United States or to US Persons absent registration or an exemption from registration. OreCorp's shares have not been, and will not be, registered under the Securities Act or the securities laws of any state or jurisdiction of the United States. This presentation is not for distribution directly or indirectly in or into the United States or to US Persons.

Except for statutory liability which cannot be excluded, the Company, its officers, employees and advisers expressly disclaim any responsibility for adequacy, accuracy, reasonableness or completeness of the material contained in this presentation and exclude all liability whatsoever (including in negligence)

for any loss or damage which may be suffered by any person as a consequence of any information in this presentation or any error or omission therefrom. The Company accepts no responsibility to update any person regarding any inaccuracy, omission or change in information in this presentation or any other information made available to a person nor any obligation to furnish any person with any further information.

#### Disclaimer/Forward Looking Information

This presentation contains certain forward-looking statements, guidance, forecasts, estimates, prospects, projections and statements in relation to future matters that may involve risks or uncertainties and may involve significant items of subjective judgement and assumptions of future events, which as at the date of this presentation are considered reasonable, but that may or may not eventuate (Forward-Looking Statements). Forward-Looking Statements can generally be identified by the use of forward-looking words such as, 'anticipate', 'estimates' 'will', 'should', 'could', 'may', 'expects', 'plans', 'forecast', 'target' or similar expressions and may include, without limitation, statements regarding plans, strategies and objectives of management, anticipated production and expected costs. Indications of, and guidance on future earnings, cash flows, costs, financial position and performance are also Forward-Looking Statements. All of the results of the DFS constitute Forward-Looking Statements, including future production targets, estimates of internal rates of return, net present value, assumed long-term gold price, proposed mining plans and methods, mine life estimates, cashflow forecasts and estimates of capital and operating costs. Statements concerning mineral resource and ore reserve estimates may also be deemed to constitute forward-looking information to the extent that they involve estimates of the mineralisation that will be encountered if a mineral property is developed.

Persons reading this presentation are cautioned that such statements are only predictions, and that actual future results or performance may be materially different. Forward-Looking Statements, opinions and estimates included in this presentation are based on assumptions and contingencies which are subject to change, without notice, as are statements about market and industry trends, which are based on interpretation of current market conditions. Forward-Looking Statements are provided as a general guide only and should not be relied on as a guarantee of future performance. Forward-Looking Statements are subject to known and unknown risks, uncertainties and other factors that may cause the Company's actual results, level of activity, performance or achievements to be materially different from those expressed or implied by such forward-looking information. No representation or warranty, express or implied, is made by OreCorp that any Forward-Looking Statement will be achieved or proved to be correct. Further, OreCorp disclaims any intent or obligations to update or revise any Forward-Looking Statements whether as a result of new information, estimates or options, future events or results or otherwise, unless required to do so by law.

## NYANZAGA DEFINITIVE FEASIBILITY STUDY HIGHLIGHTS



Exceptional Production Profile

242koz gold pa over first 10 years, peak 295koz



Long Life Operation

LOM 10.7 years



Low cost High Margin

AISC LOM US\$954/oz



Pre-Production Capital Cost

US\$474M



Robust NPV<sub>5</sub> and IRR (post-tax)

NPV US\$618M IRR 25%

at US\$1,750/oz



Payback Period

3.7 Years (post –tax)



Low CO<sub>2</sub> Emissions

> 0.58t CO<sub>2</sub>e/oz

(17% less emissions intensive)

New mine, no legacy issues & Management to deliver

Conventional mining and processing

Debt advisors appointed and financing underway

Targeting production from 2025

Notes:

Financial metrics have been completed on a 100% project basis and are based on a long-term gold price of US\$1,750/oz. Emissions intensity averaged 0.7 t  $CO_2$ e/ounce of gold produced in 2020 by more than 90 leading gold mines globally (S&P Global Market Intelligence, September 2021).

## **PROJECT FINANCING**



Sufficiently funded for current activities with ~A\$25.6m cash at 30 September 2022



Auramet International LLC – A leading international debt adviser appointed in July 2022



Received indicative debt funding proposals, with non-binding expressions of interest from European, African and Tanzanian banks for more than US\$400M, well in excess of the US\$300M debt target



Discussions have commenced with potential credit funds and royalty providers as complementary funding sources to develop Nyanzaga



Aiming to minimise dilution to existing shareholders



Targeting Project financing by end of Q1 2023



## **CAPITAL STRUCTURE**

**ORR - ASX Code** 

399M Shares on issue Directors & Associates 9%

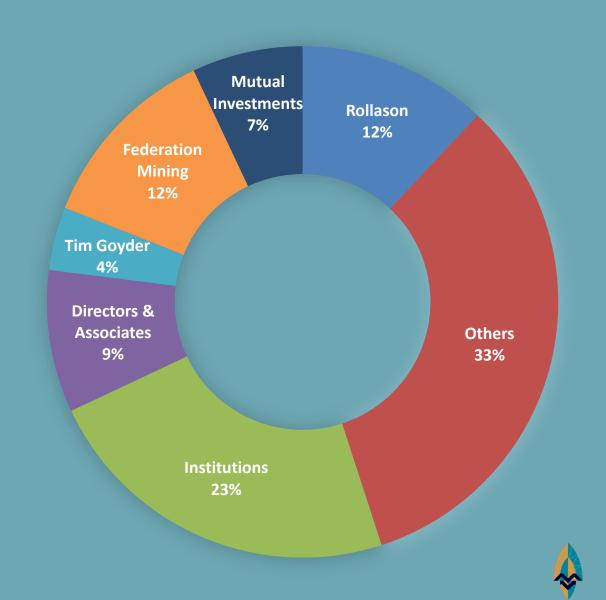
23%
Institutional shareholders

**63%**Top 20
shareholders

A\$25.6M

Cash (as at 30 September 2022, unaudited) No Debt

## **SHAREHOLDING**



## **EXPERIENCED AND ENGAGED BOARD & MANAGEMENT**



MAIIHEW
YATES
Executive
Chairman

Founding CEO and MD of OreCorp Limited, >20 years African experience.

# HENK DIEDERICHS CEO & Managing Director

Mechanical
Engineer with
>20 years
experience in
development &
operation of
mines

## MIKE KLESSENS

Non-Executive
Director

Certified
Practicing
Accountant,
former 10 year
CFO of Equinox
Minerals

## ALASTAIR MORRISON

Non-Executive Director

Former resident
Exploration
Manager at
North Mara in
Tanzania

## MICHAEL DAVIS

Non-Executive Director

Engineer with

>30 years
experience in
development &
operation of
more than 35
gold projects in
Africa

## BRAD WALKER

**Project Director** 

Mechanical
Engineer with
>25 years
experience in
mine site and
processing plant
construction
and operation

## TANIA CHENG Chief Financial

nief Financ Officer

Chartered
Accountant,
with over 20
years of
accounting and
finance
experience

## JESSICA O'HARA

Company Secretary

Lawyer, with
extensive
experience in
general
corporate law
and regulatory
compliance



## TANZANIAN GOLD MINING JURISDICTION

## **AFRICA**

 $\odot$ 

Fiscal – 30% Corporate Tax, 6% Royalty (4% for gold sold at Tanzanian refineries), 1% Inspection Fee, 0.3% Service Levy for local community



In accordance with Tanzania's mining legislation, the Government has been granted a 16% free carried interest in Sotta Mining Corporation Limited (SMCL) without any attached financial obligation



OreCorp has a long history in Tanzania and a very strong relationship with government and with the local community



Nyanzaga aims to be the first large scale gold mine developed under the new regulatory regime



## A PROVINCE OF WORLD CLASS GOLD ENDOWMENT



Located in Lake Victoria Goldfields northwestern Tanzania, 60km southwest of Mwanza, 60km east of Geita gold mine and 35km northeast of Bulyanhulu gold mine



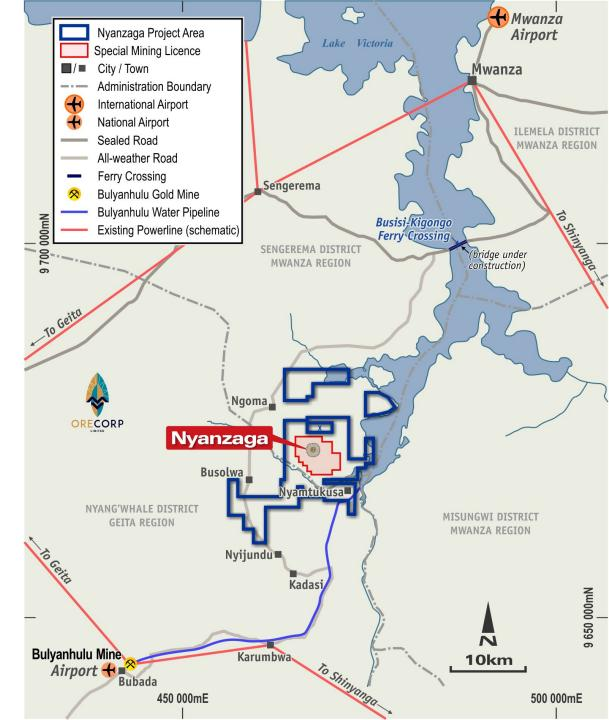
Highly prospective Archaean greenstone terrain



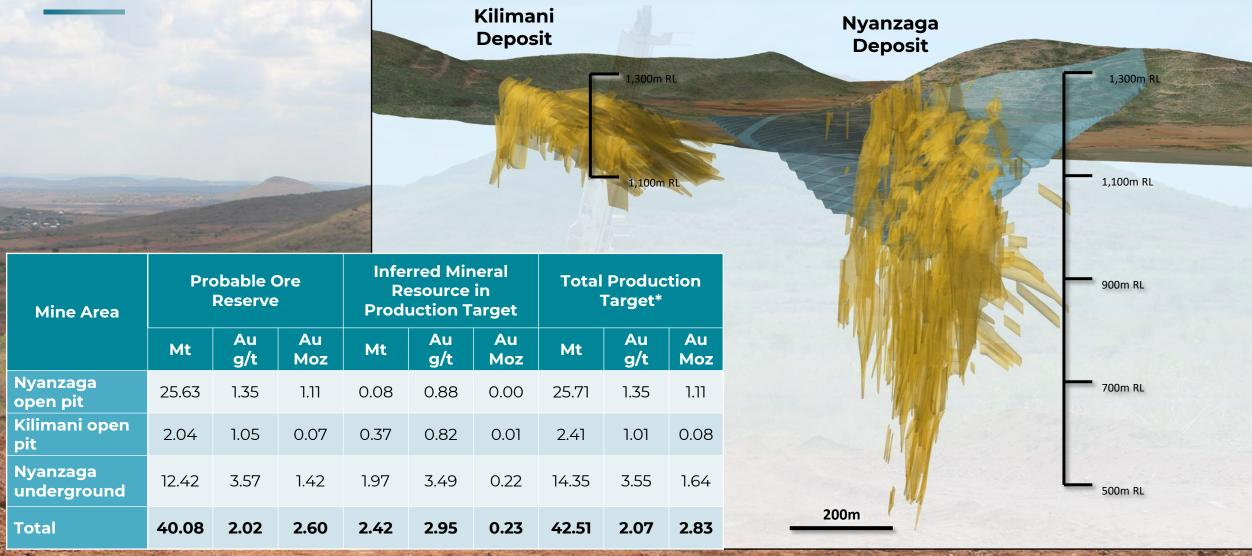
Lake Victoria Goldfields is a major gold producer with ~25Moz historical gold production



- Granted SML (23.4km²) held by Sotta Mining Corporation – Joint Venture between OreCorp (84%) and the Government of Tanzania (16%)
- Environmental Certificate granted
- Competitive (US\$0.08/kWh) and available power in Tanzania with grid being expanded to 3,800MW
- Hydro power delivering 71% of Tanzania's electricity upon completion of JNHS; remainder is LNG – Green Power
- 53km transmission line to be constructed to site
- 60kms from Mwanza Tanzania's second biggest city
- Established regional sealed road network
- Bridge construction underway to replace ferry at Busisi
- Water from Lake Victoria 6km east of the Project
- Logistical supply chains for equipment and consumables
- Skilled personnel for rapid local scale up of on-ground activities



## NYANZAGA MAIDEN ORE RESERVE AND PRODUCTION TARGET (US\$ 1,500/oz)

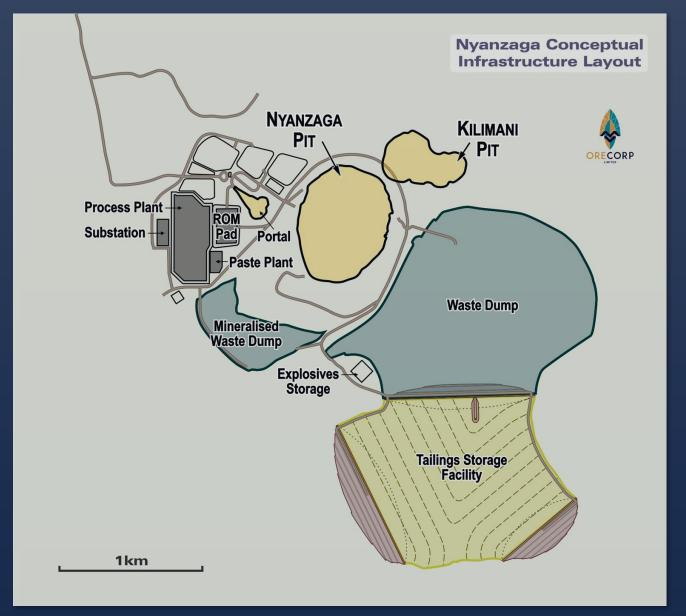


<sup>\*</sup> The production target for the Project disclosed in this presentation comprises 92% Probable Ore Reserves and 8% Inferred Mineral Resources. There is a low level of geological confidence associated with Inferred Mineral Resources, and there is no certainty that further exploration work will result in the determination of Indicated Mineral Resources or that the production target itself will be realised.



#### **OPEN PIT MINING**

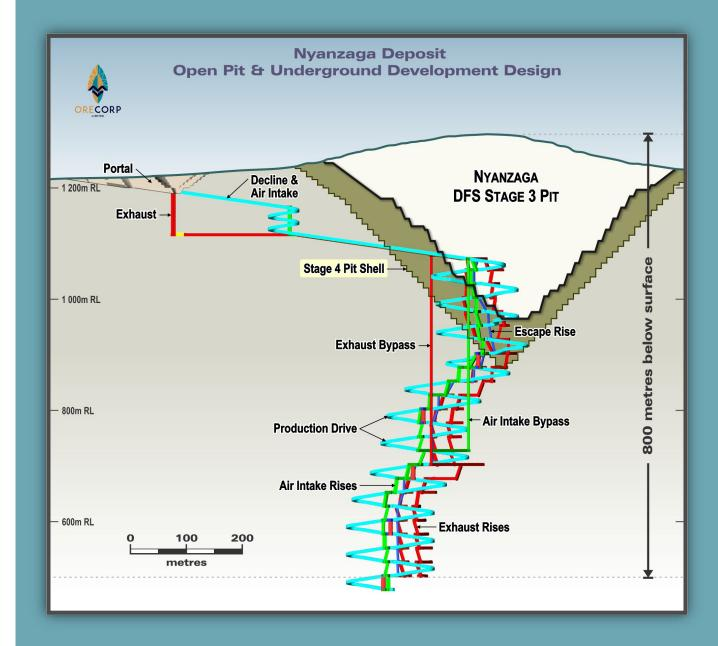
- Conventional open pit mining 250 and 150 tonne excavators and 100 tonne trucks
- Nyanzaga: three-stage open pit Kilimani: single stage
- 10m and 5m benches in waste and ore respectively
- Low LOM strip ratio 3.7:1 (waste:ore)
- ~12Mt pre-production mining (7 months)
- 2.5Mtpa of ore mined
- Combined open pits grading 1.3 g/t using a 0.5 g/t lower cut-off
- 1.19Moz gold mined over LOM
- LOM open pit mining cost US\$3.77/t



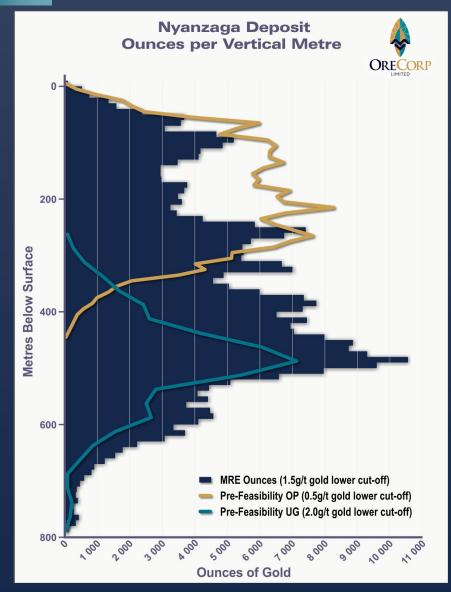


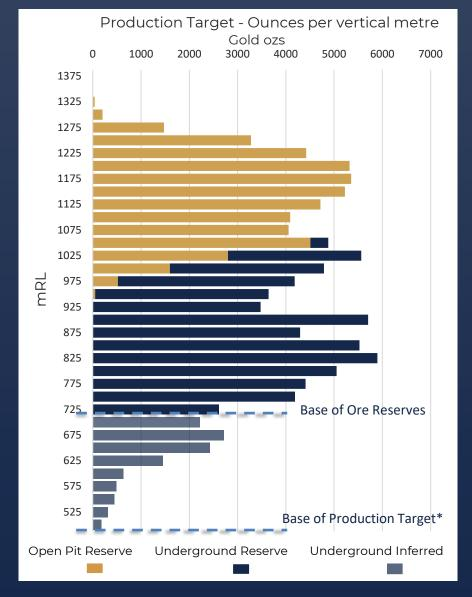
## UNDERGROUND MINING

- Development six months ahead of open pit
- Access via main surface portal, 6.0m X 6.5m decline developed at 1:7 gradient
- Longhole open stoping with cemented paste backfill on retreat
- 75% of ore tonnes is produced from stopes of 3 - 12.5m in width (max stope width >25m)
- 21 tonne loaders and 63 tonne trucks
- Average 1.5Mtpa mined
- Average grade 3.55 g/t using 2 g/t cut-off
- 1.64Moz gold mined over LOM
- LOM underground mining cost: US\$57.35/t



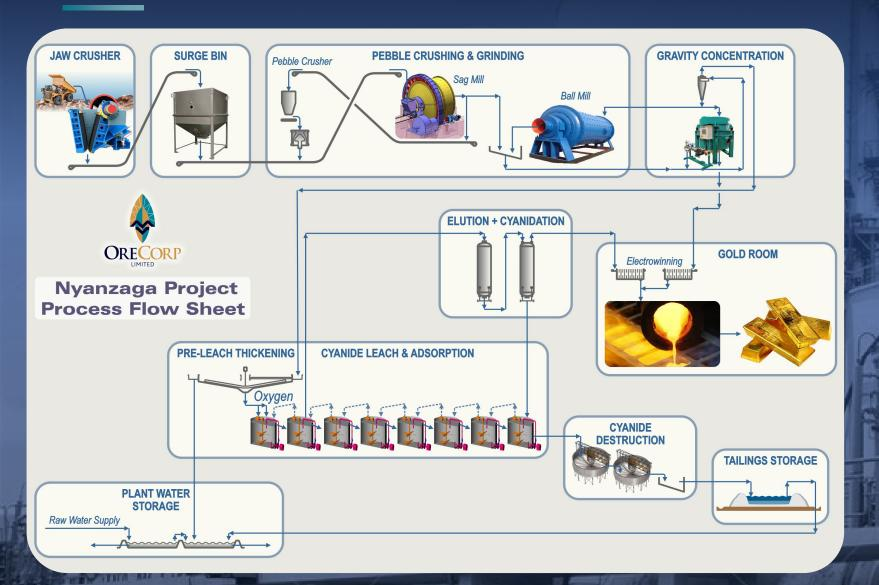
## SCALE, GRADE AND GEOLOGY ARE KEY TO NYANZAGA







## **CONVENTIONAL GOLD PROCESSING PLANT**



4Mtpa SABC with carbon in leach (CIL) processing plant

Relatively hard mill feed, BWI 21.4 kWh/t – utilises grid power

Material ground to 80% passing 75 microns

Reagent consumptions within normal ranges

Average LOM gold recovery is 88%

LOM processing cost is US\$11.37/t



## **COSTS**

## PRE-PRODUCTION COSTS (US\$M)



## **OPERATING COSTS**

Cost Centre	US\$/t Ore	US\$/oz
Operating Costs		
Revenue Costs	7.67	130.51
Mining	30.08	511.54
Process Plant	11.37	193.33
G&A	3.54	60.13
Sub Total Operating Cost	52.66	895.51
Sustaining Capital		
Mining	2.08	35.39
Plant	0.41	6.93
General Infrastructure	0.20	3.47
Tailings Storage Facility	0.73	12.41
Sub Total Sustaining Capital	3.42	58.20
LOM AISC	56.08	953.71

#### Notes:

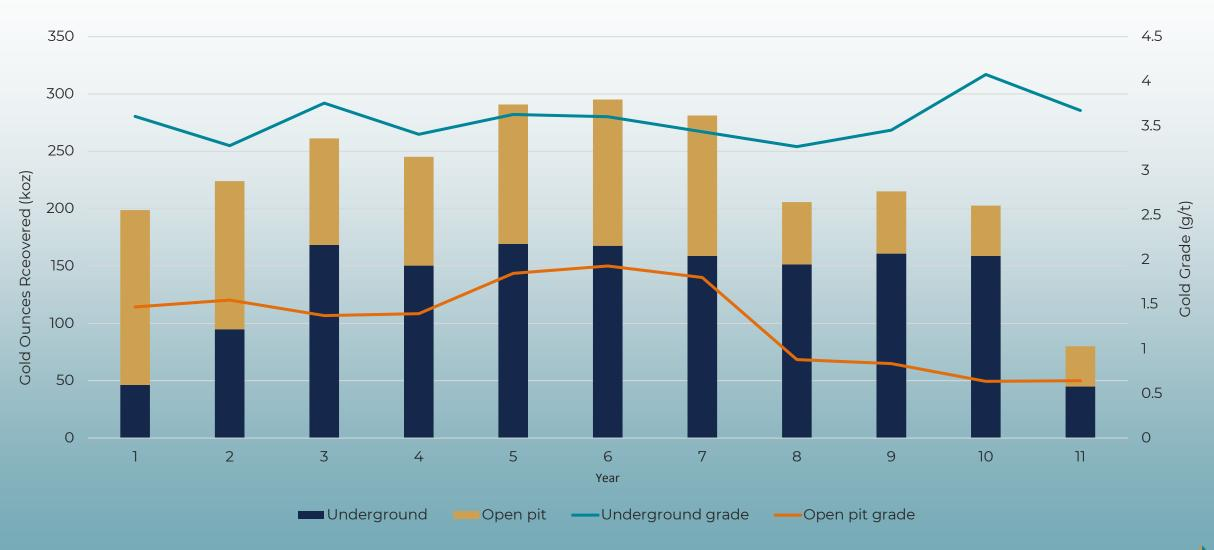
Revenue Costs includes doré transport and refining costs, royalties, and levies. Financial metrics have been completed on a 100% project basis and are based on a long-term gold price of US\$1,750/oz.

## **UNIT COSTS AND AISC**



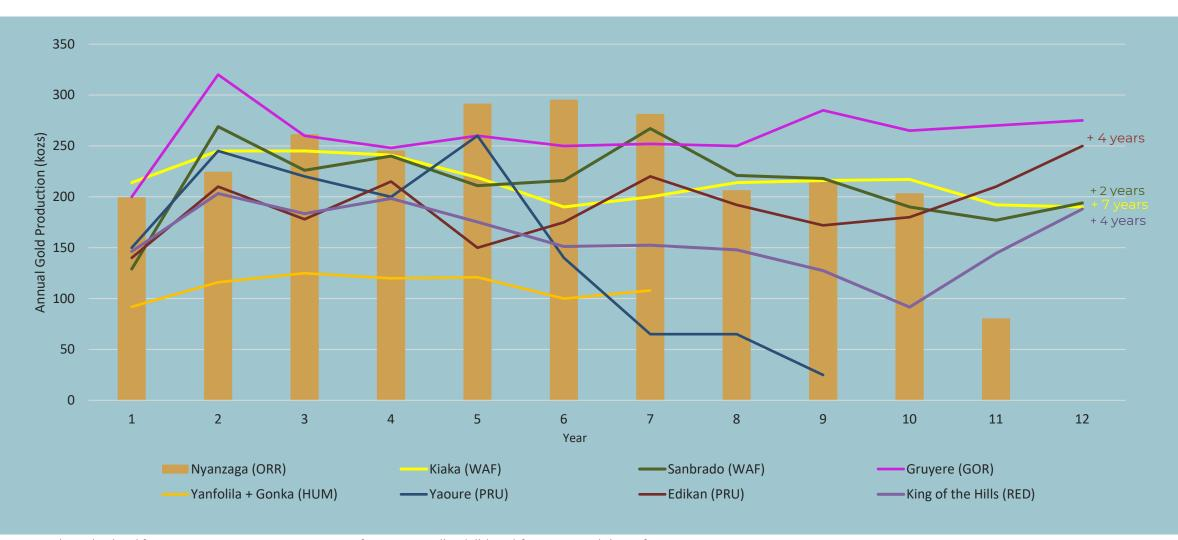


## **NYANZAGA DELIVERS ROBUST PRODUCTION SCHEDULE\***





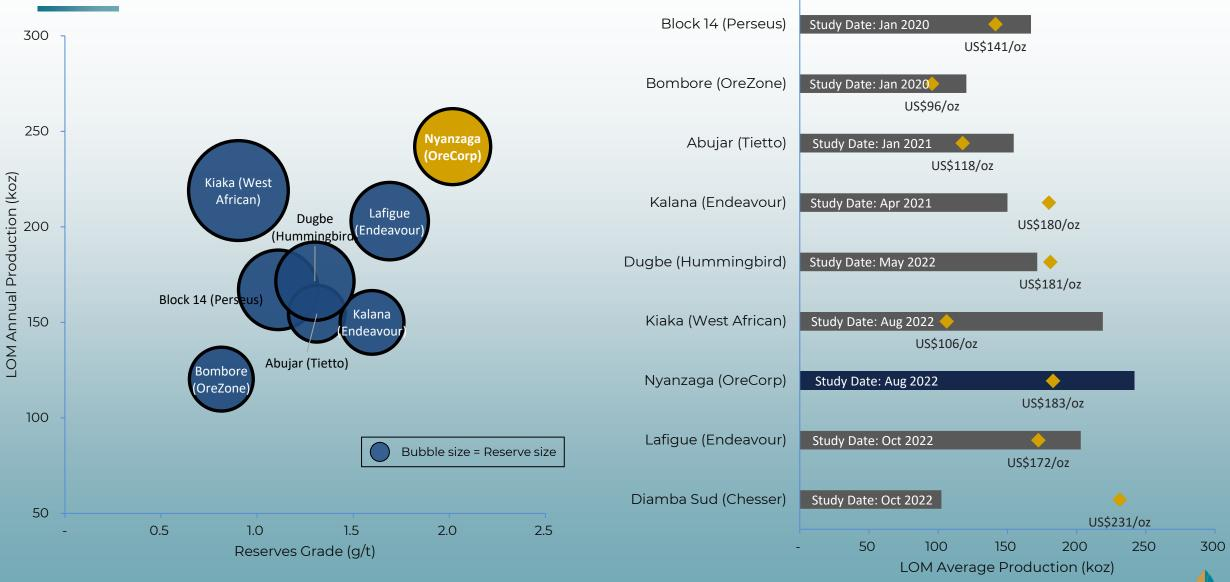
## NYANZAGA COMPARISON AGAINST PRODUCING AND EVOLVING PROJECTS



Notes: Source data obtained from Company announcements – refer to Appendix 1 (Slide 27) for name and date of source GOR, HUM, PRU, RED and WAF (Sanbrado) are in production (actual & forecast production) and ORR, and WAF (Kiaka) are at DFS/Pre-Development stage (forecast production)

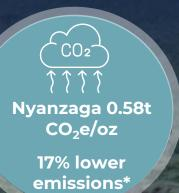


## ORECORP AND PEER COMPARISONS





## ORECORP HAS A STRONG FOCUS ON ESG AND IS COMMITTED TO SUSTAINABLE DEVELOPMENT







Electric or hybrid vehicles

20 | NYANZAGA DEFINITIVE FEASIBILITY STUDY

efficient lighting

<sup>\*</sup> Emissions intensity averaged 0.7 t  $CO_2$ e/ounce of gold produced in 2020 by more than 90 leading gold mines globally (S&P Global Market Intelligence, September 2021).

## PRELIMINARY PROJECT TIMELINE

	2022		202	23			202	24	2025			
	Q4	Ql	Q2	Q3	Q4	Q1	Q2	Q3	Q4	Ql	Q2	Q3
Project Financing												
RAP Implementation												
Engineering & Procurement												
Construction												
Commissioning												
Production												
SML Exploration												



## PROJECT UPSIDE



## **FEED**

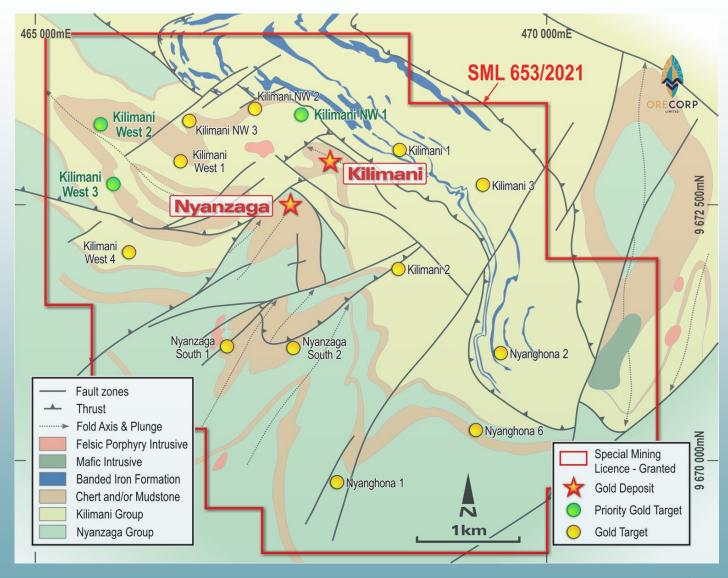
- Optimise Capex and Opex
- Mining Efficiency



Reduction in royalty rate to 4% could result in reduction of the AISC by US\$ 35/oz

## **Reserves/Resources Upside**

- Exploration Target of 4 to 6Mt @ 3.5 to 4.0g/t gold\*
- Stage 4 Pit 8.4Mt @ 1.17g/t gold\*
- Kilimani down dip extensions and feeder zones
- Saddle target between open pits
- Regional satellite targets

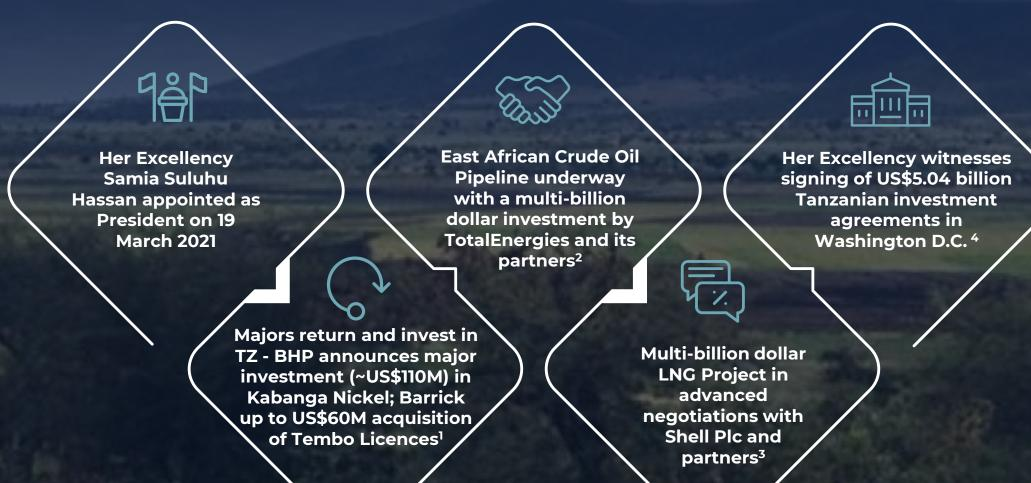


\*The potential quantity and grade of the Exploration Target is conceptual in nature and is therefore an approximation. There has been insufficient exploration to estimate a Mineral Resource and it is uncertain if further exploration will result in the estimation of a Mineral Resource. Refer ASX announcement dated 1/11/2022 "OreCorp Identifies Opportunities to Extend Life of Mine at Nyanzaga"



## **COUNTRY UPDATE**

## NEW PRESIDENT, NEW IDEAS, NEW OUTLOOK





## **SUMMARY - INVESTMENT HIGHLIGHTS**



Long life, excellent production profile: 10 years at 242koz pa



Low cost, high margin project: AISC US\$ 954/oz



Robust NPV $_5$  and IRR (post-tax): NPV US\$618M, IRR 25% at US\$1,750/oz



Significant interest from financiers including Royalty & Streaming groups, aiming to minimise dilution



Undervalued against peers



Significant upside potential – 3 to 5 year potential extension to mine life



Targeting first gold production in mid 2025



First new major gold mine in Tanzania in last 15 years

DELIVERING VALUE TO NYANZAGA'S
STAKEHOLDERS THROUGH RESPONSIBLE
DEVELOPMENT AND MINING





## **COMPLIANCE STATEMENTS**

## **JORC 2012 Compliance Statements**

The information in this presentation relating to estimates of Mineral Resources and Exploration Targets in relation to the Project is extracted from the ASX announcements dated 1 November 2022 ("OreCorp Identifies Opportunities to Extend Life of Mine at Nyanzaga Gold Project"), 5 May 2022 ("DFS Completion and Kilimani Mineral Resource Estimate update within the Nyanzaga Special Mining Licence – Tanzania") and 12 September 2017 ("MRE Update for the Nyanzaga Project Increasing Category and Grade"), which are available to view on the Company's website www.orecorp.com.au.

The Company confirms that it is not aware of any new information or data that materially affects the information included in the original market announcements and, in the case of estimates of Mineral Resources and Exploration Targets, that all material assumptions and technical parameters underpinning the estimates in the original market announcements continue to apply and have not materially changed. The Company confirms that the form and context in which the Competent Persons' (being Messrs Malcolm Titley, Anton Geldenhuys and John Haywood) findings are presented have not been materially modified from the original market announcements.

The information in this presentation relating to Ore Reserves and the production target in relation to the Project is extracted from the ASX announcement dated 22 August 2022 ("Nyanzaga DFS Delivers Robust Results"), which is available to view on the Company's website www.orecorp.com.au.

The Company confirms that it is not aware of any new information or data that materially affects the information included in the original market announcement and, in the case of estimates of Ore Reserves, that all material assumptions and technical parameters underpinning the estimates of Ore Reserves and the production target and any forecast financial information derived from the production target in the original market announcement continue to apply and have not materially changed. The Company confirms that the form and context in which the Competent Person's (being Mr Alan Earl) findings are presented have not been materially modified from the original market announcement.

## Notes to accompany slide 23

- 1. Kabanga Nickel Limited (2022) "BHP to make an initial US\$50 million investment in Kabanga Nickel and Lifezone with further investments to be agreed" [Press release dated 10 January 2022]
- 2. TotalEnergies SE (2022) "Uganda and Tanzania: launch of the Lake Albert Resources Development Project" [Press release dated 1 February 2022]
- 3. Fumbuka Ng'wanakilala and David Malingha (2022) "Scramble for Gas Set to Draw \$10 Billion Into Tanzania Project" Bloomberg News, 29 March 2022
- 4. Paul Owere (2022) "Tanzania, US sign investment agreements worth Sh11.7 trillion" The Citizen, 23 April 2022







## APPENDIX 1 - NYANZAGA COMPARISON AGAINST PRODUCING AND EVOLVING PROJECTS

Company Name	Code	Project Name	Project Stage	Title	Date
OreCorp Limited	ORR.ASX	Nyanzaga	Pre-Development	Nyanzaga DFS Delivers Robust Results	22 –Aug-22
West African Resources	WAF.ASX	Sanbrado	Production	West African set for +10 years of +200,000 average gold production per annum at Sanbrado – Press Release 9 March 2021	09-Mar-21
West African Resources	WAF.ASX	Kiaka	Pre-Development	Kiaka Feasibility Delivers 4.5Moz Gold Ore Reserve 18.5 Year Mine Life	03-Aug-22
Hummingbird Resources Plc	HUM.LSE	Yanfolila	Production	Annual Report and Accounts 2019	03-Jun-20
Perseus Mining Limited		Yaoure	Production	Perseus Mining Limited Technical Report Yaouré Gold Project Côte D'Ivoire	18-Dec-17
Perseus Minning Limiteu	PRU.ASA/TSA	raoure		Perseus Confirms Quality of Yaoure Gold Project	03-Nov-17
Perseus Mining Limited	PRU.ASX/TSX	Edikan	Production	Perseus Mining Updates Edikan's life of Mine	30-Mar-20
Gold Road Resources	GOR.ASX	Gruyere	Production	Gruyere Feasibility Study Approved 3.5 Moz Ore Reserve – 15 Year Project Life Annual Report and Accounts 2019	19-Oct-16
Red 5 Limited	RED.ASX	King of the Hills	Production	KOTH final feasibility Study delivers 2.4Moz Ore Reserve, underpinning an initial 16-year mine life and confirming clear pathway to production in 2022	15-Sep-20



## **APPENDIX 2 - ORECORP AND PEER COMPARISONS**

			Proven Reserves			Probable Reserves			Combined					
Company	Ticker	Project	Tonnes (Mt)	Grade (g/t Au)	Gold (koz)	Tonnes (Mt)	Grade (g/t Au)	Gold (koz)	Tonnes (Mt)	Grade (g/t Au)	Gold (koz)	LOM Annual Production (koz)	Source	Study Date
Perseus	PRU	Block 14				80	1.1	2,854	80	1.1	2,854	167	Revised Feasibility Study (2020)	January 2020
Orezone	ORE.TSX	Bombore	23	0.8	610	47	0.8	1,225	70	8.0	1,835	120	Feasibility Study (2020)	January 2020
Tietto	TIE	Abujar				34	1.3	1,450	34	1.3	1,450	155	Definitive Feasibility Study (2021)	January 2021
Endeavour	EDV.LSE&TSX	Kalana				36	1.6	1,831	36	1.6	1,831	150	Half Year Results (2022)	April 2021
Endeavour	EDV.LSE&TSX	Lafigue				50	1.7	2,714	50	1.7	2,714	209	Definitive Feasibility Study (2022)	October 2022
Chesser	CHZ	Diamba										102	Scoping Study Update (2022)	October 2022
Hummingbird	HUM.LSE	Dugbe	1	1.3	45	65	129.0	2,716	66	1.3	2,761	172	Feasibility Study (2022)	May 2022
West African	WAF	Kiaka				155	0.9	4,510	155	0.9	4,510	219	Feasibility Study (2022)	August 2022
OreCorp	ORR	Nyanzaga				40	2.0	2,600	40	2.0	2,600	242	Definitive Feasibility Study (2022)	August 2022

